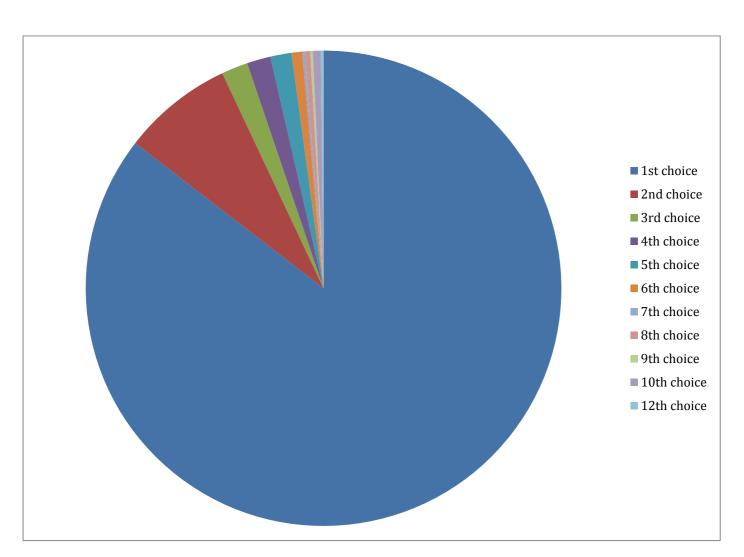


## Health Education England

## **HEE Yorkshire and Humber Foundation Schools Foundation Programme UoA Allocation Statistics 2017**

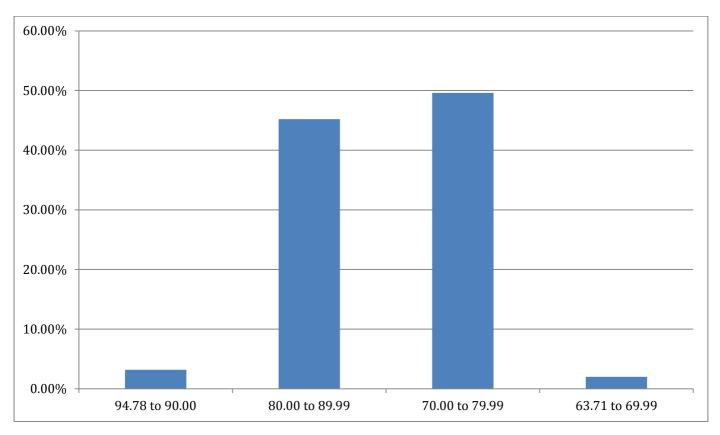
Please find below the UoA rank preference for all allocated HEE YH Foundation Schools trainees. (Percentage rounded to 2 decimal points)

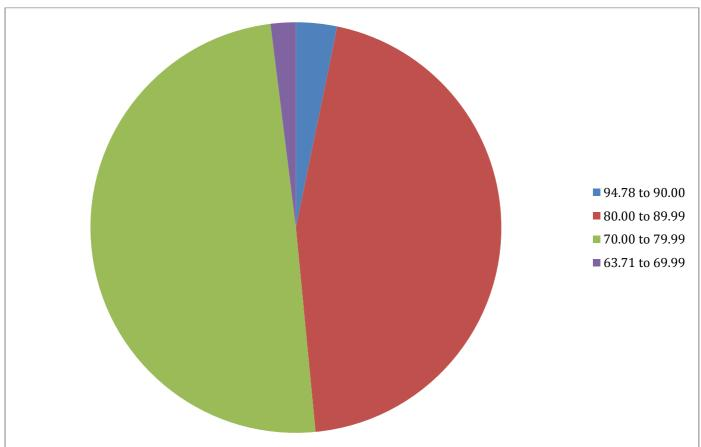
Preference	No. of Trainees	%
1 <sup>st</sup> choice	476	85.50%
2 <sup>nd</sup> choice	42	7.50%
3 <sup>rd</sup> choice	10	1.80%
4 <sup>th</sup> choice	9	1.60%
5 <sup>th</sup> choice	8	1.40%
6 <sup>th</sup> choice	4	0.70%
7 <sup>th</sup> choice	1	0.20%
8 <sup>th</sup> choice	2	0.40%
9 <sup>th</sup> choice	1	0.20%
10 <sup>th</sup> choice	3	0.50%
12 <sup>th</sup> choice	1	0.20%



## **HEE Yorkshire and Humber Foundation Schools Foundation Programme UoA Allocation Statistics 2017**

Please find below the score ratios for all allocated HEE YH Foundation Schools trainees. Percentage of trainees (rounded to 2 decimal points) vs score range





## **HEE Yorkshire and Humber Foundation Schools Foundation Programme UoA Allocation Statistics 2017**

Percentage of trainees (rounded to 2 decimal points) vs score range

